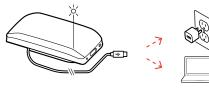
## FIRST-TIME USE

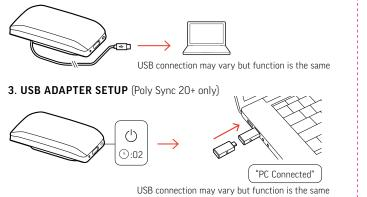
Activate by connecting USB cable to power source until LEDs light up



Choose from 3 different setups (1, 2 or 3) **1. MOBILE SETUP (PAIR)** 

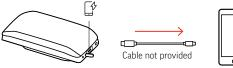


#### 2. CORDED SETUP



### CHARGE YOUR PHONE

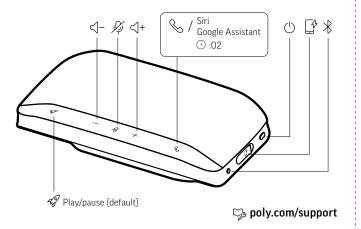
With your speakerphone powered on, connect your phone.\* \*Speakerphone battery level must be medium or higher. Connection provides power only.



# CHARGE YOUR SPEAKERPHONE

Fastest when using wall charger or computer's quick-charge port, if available.





# CUSTOMIZE YOUR SPEAKERPHONE

Configure your Rocket 🛷 button feature in Poly Lens Desktop App. Choose from play/pause music (default), device status check and more.

 $\downarrow$  poly.com/lens



© 2021 Plantronics, Inc. All rights reserved. Poly, the propeller design, and the Poly logo are trademarks of Plantronics, Inc. Bluetooth is a registered trademark of Bluetooth SIG, Inc. and any use by Plantronics, Inc. is under license All other trademarks are the property of their respective owners. Manufactured by Plantronics, Inc.

215633-03 Rev C 04.21 Model ID: SY20/SY20-M USB-A/USB-C (may be followed by /BT600 or /BT600C)



# ροίν



**POLY SYNC 20 SERIES**