

CybTouch 8 G For Shears



The Intuitive Programming

Specifically intended for sheet-metal cutting, CybTouch 8 G is a high performance numerical control designed to control adjustable rack angle or swing shears.

As part of the CybTouch range, it possesses the same intuitiveness in its vividly colored touch screen, and an equally high integration of functions.

Thanks to its interactive touch software interface with large keys, on-line help, and many other automatic functions to constantly guide the operator, CybTouch 8 G is as simple as a "go-to controller".

CybTouch 8 G is available as a robust panel ready to be integrated, or can optionally also be delivered mounted into a sleek and modern housing specially designed to be attached to a swiveling arm.

Easy Operating

- High-contrast touchscreen, with vivid colors.
- Simple pages, large keys, clear display with all the information the operator needs.
- Intuitive and user-friendly interface.
- Complete programming of parts in seconds.
- Quick set up of the machine with the *EasyCut* page.
- Contextual help and warning pop-up.


Better Cutting

- Automatic calculations of the shear functions upon material specifications.
- Automatic blade gap.
- Automatic cutting angle.
- Automatic cutting length.
- Automatic back gauge correction.
- Automatic back gauge foldaway.
- Anti-twist management.
- 2/3- position sheet support.
- Return to sender function (RTS).
- Front or back gauge management.
 Parking position (foldaway function).
- Hold-downs pressure management.
- System pressure management.
- Sheet position offset, allowing to cut in the middle.

Powerful

- Large cutting sequences and programs can be memorized.
- Easy communication via wireless connection to a laptop computer.
- Over 10 languages available.













Easy operating, better cutting and powerful features all characterize CybTouch 8 G





CYBELEC INFRANOR GROUP COMPANY

CybTouch[™], all rights reserved © Cybelec S.A. 2016 – V1.0

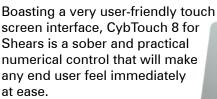
Cybelec S.A. • Rue des Uttins 27 • CH-1401 Yverdon-les-Bains • Switzerland info@cybelec.ch • www.cybelec.ch Tel. +41 24 447 02 00 • Fax +41 24 447 02 01

DATA SHEET

Numerical control for Shear

CybTouch 8 for Shear is available on two versions: CybTouch 8 G, designed for adjustable rake angle shears, and CybTouch 8 W, dedicated more to control swing shears.

As part of the CybTouch numerical controls' family, CybTouch 8 for Shears was designed with the OEM's needs in mind. Offering a broad range of machine functionalities in a very accessible way, it can thus be easily and precisely fine-tuned to accurately match the needs of the machine it controls.



High speed RFlink wireless communication facilitates backup, restore, data transfer functions with laptop computers.

CybTouch 8 for Shears is delivered as a robust panel, or can optionally also be available integrated into a sleek and modern housing.



CybTouch 8



Standard software specifications

User friendliness	Screen content	Configuration Axes configuration, inputs/outp and auxiliary functions can be made to precisely fit the specif needs of the machine. Internal timers can be setup for smooth	
Excellent readability thanks to the large characters, big buttons and vivid colors. So intuitive that the user can be operational in no time. Visit the Video section of our web-	Can be simplified to its bare necessities by removing all unused functions, buttons or information.		
site and see for yourself. Pop-up messages for security or external	Wizards	valve commutation.	
malfunctions.	Complete set of Wizards to help setting up axes, gains, speeds,		
	blade gap(s) and indexes. Machine startup is made very simple and	Memory capacity	
EasyCut page	straightforward. Time of setup is significantly reduced and more	Up to 10 types of materials	
le diaplayed as start up page for	rolioblo	200 Programs	

24 Sequences per program



Is displayed as start up page for easy use. Provides immediate easy use of the machine for any new user.

reliable.

/outputs be pecific rnal ooth

Hardware specifications

Housing or panel version

Delivered as a robust panel ready to be integrated, or optionally directly integrated into a sleek and modern housing specially designed to be attached to a swiveling arm.

Integration

Reduced electrical wiring, electrical cabinet size and equipment for lower set-up costs on each shear. Can easily be integrated into the electrical box diagrams. Possibility to manage the angle and cutting length using potentiometers (only on 8 G), linear encoders (only on 8 G) or a timer.

Electrical connections

Earthing and wiring of the cables designed to make the process as straightforward as possible.

New indexing functions

Wizard functions make the definition of indexes a lot simpler, quicker and more precise.

Wireless communication

RFlink wireless radio frequency data communication (need optional RFlink USB key) allows backup, restoring and firmware upgrades operations without any cable connection to the numerical control.

Energy

Energy saving thanks to the integrated Eco mode function that automatically stops the main pump after a chosen time of inactivity.

Original parameters

Internal backup in a special safe memory allows the user to restore at any time the original parameters; machine is running again in an extremely short time in the event of a memory loss or involuntary parameter modification.

Encoders

CybTouch 8 for Shears accepts encoders with or without complementary signals.

Axis and cutting functions

The following elements are available and can be configured on the CybTouch 8 for Shears by the OEM. However, some functions depend on the machine construction.

🚺 Features availability depends on the number of available axes and inputs/outputs.

BACK / FRONT GAUGE AXIS		CBT-8W
Wizards and auto-tuning of the axes.		\checkmark
High precision and fast positioning algorithm for frequency converter axes.	\checkmark	\checkmark
Retraction of the back gauge during the cutting process can be configured.	\checkmark	\checkmark
Back gauge management or front gauge management.	\checkmark	\checkmark
Indexing in several modes.	\checkmark	\checkmark
Inch / mm.	\checkmark	\checkmark

Shear features	CBT-8G	CBT-8W
Eco mode.	\checkmark	\checkmark
Linearization of the blade gap curve for optimal positioning accuracy.	\checkmark	\checkmark
Blade gap with 1 actuator.	\checkmark	\checkmark
Blade gap with 2 actuators.	\checkmark	×
Backgauge clearance during the cutting process (yes / no).	\checkmark	\checkmark
Management of sheet support with 2 or 3 positions integrated in machine cycle.	\checkmark	\checkmark
RTS (Return to sender) function.	\checkmark	\checkmark
Mechanical foldaway.	\checkmark	\checkmark
Hydraulic foldaway.	\checkmark	×
Cutting length management by potentiometer.	\checkmark	\checkmark
Cutting length management by encoder.	\checkmark	×
Cutting length management by timer.	\checkmark	\checkmark
Sequence repetition.	\checkmark	\checkmark
AutoCut (Flying Cut or continuous cut) function.	\checkmark	\checkmark



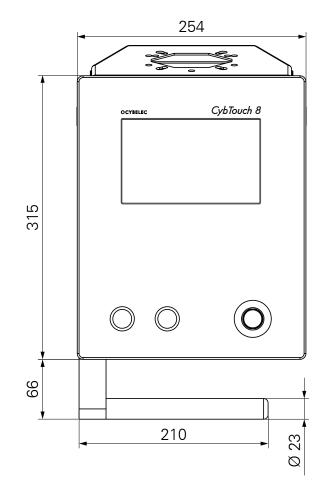
Shear features	CBT-8G	CBT-8W
Anti-twist management.	\checkmark	×
Screen button for cutting laser / light guide.	\checkmark	\checkmark
Counting of the parts up or down, with auto-stop.	\checkmark	\checkmark
Time and stroke counters for oil service.	\checkmark	\checkmark
Sheet offset (multiple-cuts in the middle of the machine with reduced TDC).	\checkmark	×
Automatic management of blade gap.	\checkmark	\checkmark
Automatic management of cutting angle and cutting length.	\checkmark	√ (timer)
System pressure management with ramp for pressure proportional valve.	\checkmark	×
Pump start button.	\checkmark	\checkmark

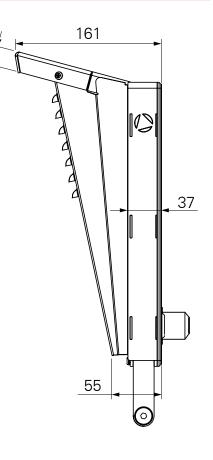
Technical Characteristics

		СувТоисн 8 С		CybTouch 8 W
Screen	7″ color graphic CRT screen, with LED backlight control.			
Resolution	800 x 480 pixels (WVGA)			
Work memory	SRAM			
System memory	FLASH	memory with firmware update	via RFlinl	k.
Communication	Cybeled	RFlink (radio frequency link).		
Axis	• ± 10VDC management of AC/DC drives and motors.			
	• 0-10 \	/DC frequency conv	erter for	AC asynchronous motors.
	• SP-SN	I-HS 2 speeds mode).	
	• SP-SN	V 0-10 VDC 2 adjustable sp	eeds.	
Units	inch/mr	n conversion.		
Power supplies	• Nume	erical control: stabilize	ed + 24V	′DC -15% / + 20% 6W
	• Digita	l inputs/outputs: stabilize	ed + 24V	′DC -15% / + 20%
Encoder inputs	2	5 VDC or 12 VDC* or 24 VDC* (* = external power supply). Complementary sig- nals are not necessary, but recommended.	1	5 VDC or 12 VDC* or 24 VDC* (* = external power supply). Complementary sig- nals are not necessary, but recommended.
Power supplies for encoders	5 VDC	Supplied by CybTouch. Max. 2	250 mA f	or each encoder.
Digital inputs	8 Optocoupled.			
Analog inputs	2 0-10 VDC. 1		1	0-10 VDC.
Digital outputs	12 Optocoupled and fuse protected. 24 VDC source mode, max. 0.7 A. Possibility to configure twice the same output to double the current.			
Analog outputs	3	±10 VDC	1	±10 VDC
		Impedance < 100 Ω, short circuit proof. Load ≥ 2 kΩ (max 15 mA).		Impedance < 100 Ω, short circuit proof. Load ≥ 2 kΩ (max 15 mA).
Reference voltage	1 10 VDC (max 20 mA) for external potentiometer (recommended value 2kΩ to 5kΩ).			
Operating conditions	Min. 5° Celsius, max. 45° Celsius.			
	Relative humidity 10 to 85% non-condensing.			
EC Directives	IEC6113	31-2.		
Available languages	English, Français, Deutsch, Italiano, Nederlands, Español, Português, Português Brasil, Český, Türkçe, 中文, 台灣, Polski, Русский			

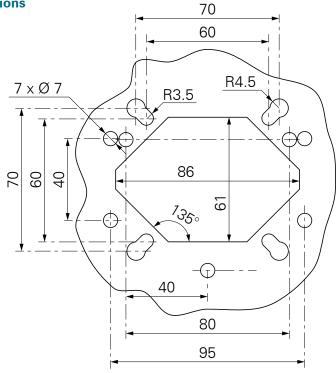
Dimensions

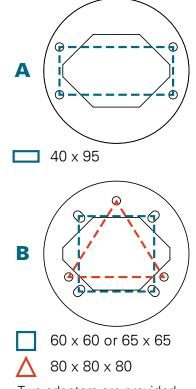
Box version





Attachment dimensions

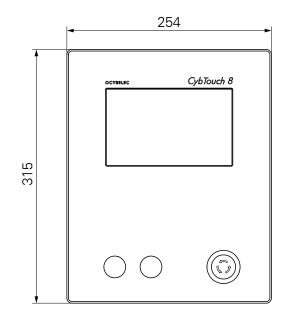


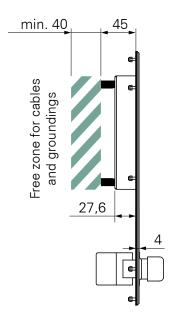


Two adapters are provided. Stick the appropriate one on top of the box, to blind open holes if necessary.

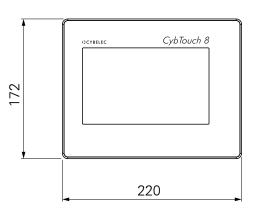


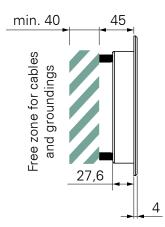




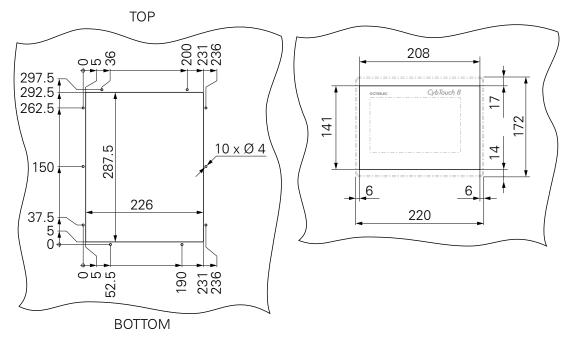


Small panel version





Integrating opening dimensions





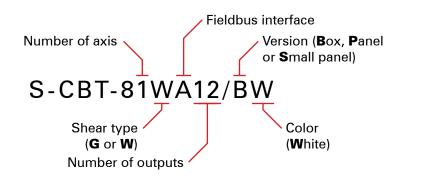
Possible potentiometer and encoder combinations

Config.		Cut. length & Angle	Gap 1	Gap 2	Back / Front Gauge
	1	Encoder	Potentiometer	n/a	Encoder
	2	Timer	Potentiometer	n/a	Encoder
CybTouch 8 G	3	Potentiometer	Potentiometer	n/a	Encoder
	4	Encoder	Potentiometer	Potentiometer	Encoder
	5	Timer	Potentiometer	Potentiometer	Encoder
CychToursh Q W/	1	n/a	Potentiometer	n/a	Encoder
CybTouch 8 W	2	Timer	Potentiometer	n/a	Encoder

Options & Accessories

S-OPT-RFLINK	RFlink USB key for PC including CybTouchTools software
S-MVP-100/A	Pressure valve amplifier

Ordering Information



Available models

S-CBT-81GA12/BW S-CBT-81GA12/P S-CBT-81GA12/S S-CBT-81WA12/BW S-CBT-81WA12/P S-CBT-81WA12/S



All specifications are subject to modification without notice CybTouch™, all rights reserved © Cybelec S.A. 2017 Cybelec S.A. • Rue des Uttins 27 • CH-1401 Yverdon-les-Bains • Switzerland info@cybelec.ch • www.cybelec.ch Tel. +41 24 447 02 00 • Fax +41 24 447 02 01

